2010-2011 GMT Reports for District (or Undistricted) District 9 SE

-8

-12 -16

-20

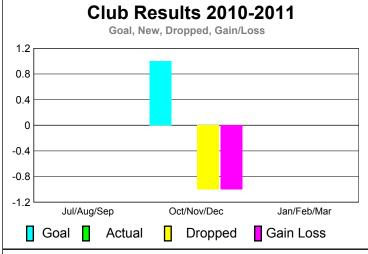
-24 -28

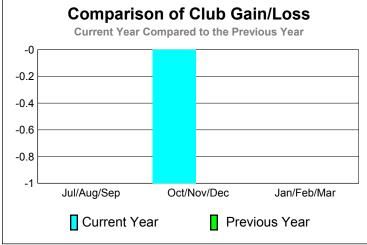
Jul/Aug/Sep

Current Year




		201		2009-2010	
Month	New Club Goal	Actual New <u>Clubs</u>	Actual Dropped <u>Clubs</u>	Gain/ Loss of <u>Clubs</u>	Gain/ Loss of <u>Clubs</u>
Jul/Aug/Sep	0	0	0	0	0
Oct/Nov/Dec	1	0	-1	-1	0
Jan/Feb/Mar	0	0	0	0	0
Totals	1	0	<u>-1</u>	-1	0

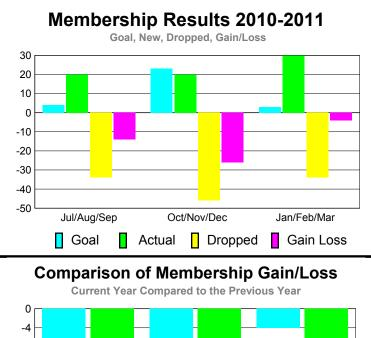




YTD Status Quo Clubs 2010-2011



	<u>N</u>	Member 201	Membership 2009-2010		
Month	Net Memb <u>Goal</u>	Actual New <u>Memb</u>	Actual Dropped <u>Memb</u>	Gain/ Loss of <u>Memb</u>	Gain/ Loss of <u>Memb</u>
Jul/Aug/Sep	4	20	-34	-14	-9
Oct/Nov/Dec	23	20	-46	-26	-7
Jan/Feb/Mar	3	30	-34	-4	-16
Totals	30	70	-114	-44	-32



Gender Comparison 2010-2011

Oct/Nov/Dec

Jan/Feb/Mar

Previous Year

